

# Water use efficiency and phyto-remediation potential of water hyacinth under elevated CO<sub>2</sub>

V.S.G.R. Naidu\*, Ankita Deriya, Sidharth Naik, Seema Paroha and P.J. Khankhane

Directorate of Weed Science Research, Jabalpur, Madhya Pradesh 482 004

Received: 8 May 2014; Revised: 21 August 2014

### ABSTRACT

A pot culture experiment was conducted in Open Top Chambers during 2007-08. The plantlets (ramets) of water hyacinth were grown in pots with four different media ( $M_1$ - tap water,  $M_2$ - distilled water,  $M_3$ -hoagland solution and  $M_4$ - hoagland solution with added heavy metals) in three replications and the pots were kept in open top chambers (OTCs), maintained at ambient ( $360\pm20$ ppm) and elevated CO<sub>2</sub> ( $550\pm30$  ppm), and in open field conditions. Pots in three replications from each media-without plant-were kept under the above three conditions as control to measure the evaporation for WUE estimation. The growth of the plants grown in  $M_1$  and  $M_2$  was severely affected. The plants grown under elevated CO<sub>2</sub> and nutrient rich media ( $M_3$  and  $M_4$ ) maintained higher green-leaf area over the growth period and recorded higher net assimilation rate (NAR). CO<sub>2</sub> enrichment resulted into reduction of water loss (increased WUE) from plants grown in hoagland ( $M_3$ ) and heavy metal ( $M_4$ ) solutions. When the comparison was made in between  $M_3$  and  $M_4$  treatments, there was tremendous increase in WUE (reduced transpirational loss of water per gram of dry matter produced) in plants grown in  $M_4$  the elevated CO<sub>2</sub> enhanced the uptake of heavy metals like Cu, Fe, Mn and Zn in both the media but it was higher in  $M_4$  than in  $M_3$  due to increased availability.

Key words: Water hyacinth, Elevated CO<sub>2</sub>, Phytoremediation, Water use Efficiency

At present the need of recycling of waste water is very essential so as to compensate the decrease in water supply. Several methods have been practiced for treatment of waste water. However, there has been an increasing awareness about the potentiality of the vascular hydrophytes for the treatment of waste water and phytoremediation of contaminated soils. Water hyacinth (Eichhornia crassipes Mart. Solms) is considered to be one of the most damaging aquatic invasive weed in the world. It made its entry into India at Bengal about 1896 (Biswas and Calder 1954) and now occurs throughout the country in fresh water ponds, pools, tanks, lakes, reservoirs, streams, rivers, irrigation channels and paddy fields. It propagates by vegetative and sexual methods, adapts to changing climate and water quality and can even convert from an aquatic plant to a terrestrial one if its water way dries up. It reduces the volume of available fresh water by increasing the evapo-transpiration. However, the very ecological devastating properties of water hyacinth make it an ideal plant for water treatment and nutrient absorption from waste waters. Its appetite for nutrients and explosive growth rate has been put to use in cleaning up municipal and agricultural waste waters. It has been discovered that water

\*Corresponding author: naidudwsr@gmail.com KVK CTRI, Rajahmundry 533 105 hyacinth's quest for nutrients can be turned in a more useful direction. Its fantastic ability of absorbing nutrients, rapid growth, low economic maintenance and many other profits from the plant raised its value for reducing the pollution. It was recognized to be useful for waste water treatment for removing the heavy metals and other pollutants. The focus on water hyacinth as a key step in waste water recycling is due to the fact that it forms the central unit of recycling engine driven by photosynthesis and therefore the process is sustainable, energy efficient and cost effective under a wide variety of rural and urban conditions.

For many plants, especially those with  $C_3$  photosynthesis, an increase in  $CO_2$  produces an increase in net photosynthetic rate (Morgan *et al.* 2004, Leakey *et al.* 2006). Water hyacinth is most likely a  $C_3$  plant. Unlike submerged macrophytes which are shade plants water hyacinth leaves growing in exposed locations can utilize full sunlight for photosynthesis. Ongoing combustion of fossil fuels leads to an increase in the atmospheric carbon dioxide (CO<sub>2</sub>) concentration, which is contributing to global warming substantially (IPCC 2007). It is well known that the elevation of CO<sub>2</sub> in the atmosphere significantly affects global ecosystems (Woodward 2002). General concern about increasing global atmospheric  $CO_2$  levels and given that atmospheric  $CO_2$  levels are doubling in the next century it was of interest to determine the response of water hyacinth to elevated  $CO_2$  in terms of water use efficiency and phytoremediation potential.

### MATERIALS AND METHODS

The experiment was conducted during 2007-08 in open top chambers (OTCs), maintained at ambient (360±20 ppm) and elevated CO<sub>2</sub> (550±30 ppm), and in open field conditions. Plastic pots (1.5lit capacity) were filled with four different media (Tap water (M<sub>1</sub>), Distilled water  $(M_2)$ , Hoagland solution  $(M_3)$  and Hoagland solution with added heavy metals  $(M_4)$  in three replications. Two uniform sized plantlets (ramets) of water hyacinth were placed in each pot and the pots were kept in open top chambers (OTCs), maintained at ambient (360±20 ppm) and elevated CO<sub>2</sub> (550±30 ppm), and in open field conditions. Pots in three replications from each media-without plant-were kept under the above three conditions as control to measure the evaporation for WUE estimation. The experiment was run for 50 days and on every fifth day the loss of water by evapo-transpiration (evaporation in case of control pots) was measured by gravimetric method. The water added (on every 5<sup>th</sup> day) was summated for the entire experimental period (50 days) to arrive at the cumulative water added (CWA) to pots with plant as well as without plant (control) separately. The cumulative water added to the pots without plants was noted as CWA\* and used to correct the evaporation loss. This corrected cumulative water added for each pot (CWA-CWA\*) was taken as the cumulative water transpired (CWT) during the experimental period. Water-use efficiency was determined as the ratio of the amount of biomass produced by a plant to the total amount of water transpired. For phyto-remediation studies the media used were Hoagland solution (Taiz and Zeiger 2002) and Hoagland solution with added heavy metals. Heavy metal solution was prepared by doubling the dose of micronutrient solution of Hoagland solution. The water samples were analyzed through Atomic Absorption Spectroscopy (AAS) before the start of the experiment and at the end of the experiment to find out the concentration of heavy metals (Fe, Cu, Mn and Zn).

## **RESULTS AND DISCUSSION**

In water hyacinth leaf petiole and lamina constitute 70-90% of the total plant biomass. So the growth data on leaf and petiole reflect the overall plant growth (Naidu and Paroha 2007). The plant growth was severely affected in the plants grown in tap water and distilled water. This may be due to alkaline pH (8.03) of Tap water and dearth of nutrients in distilled water. The plants grown in  $M_3$  and  $M_4$  produced ten times higher number of leaves than the initial number and the leaf area increase was tremendous. The  $CO_2$  enrichment enhanced the leaf area in both  $M_3$  and  $M_4$ grown plants and the  $M_4$  recorded higher value (Fig. 1). The elevated  $CO_2$  and nutrient rich media ( $M_3 \& M_4$ ) maintained the higher green leaf area over the growth period (Fig. 2).

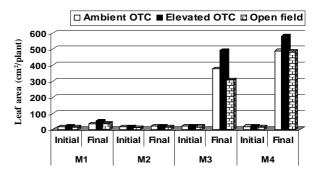


Fig.1. Leaf area in water hyacinth grown in different media under elevated CO<sub>2</sub>

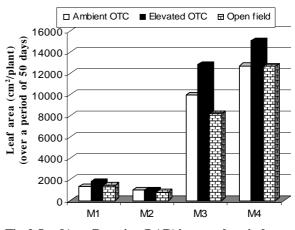


Fig. 2. Leaf Area Duration (LAD) in water hyacinth grown in different media under elevated  $CO_2$ 

CO2 enrichment resulted into reduction of water loss (increased WUE) (Naidu and Varshney 2011) from plants grown in Hoagland  $(M_3)$  and Heavy metal  $(M_4)$ solutions (Fig.3). There was about a 16.7% and 74.5% decrease in water loss under elevated CO<sub>2</sub> than under ambient CO<sub>2</sub> in M<sub>3</sub> and M<sub>4</sub> grown plants respectively. This might be because of enhanced biomass production due to nutrient rich medium and CO<sub>2</sub> enrichment and also because of reduced transpiration due to CO<sub>2</sub> induced stomatal closure (Idso et al. 1984). However, when the comparison was made in between M3 and M4 treatments, there was tremendous increase in WUE (reduced transpirational loss of water per gram of dry matter produced) in plants grown in M<sub>4</sub>. Here the reason might be production of thick leaves with shiny surface which might have reflected the incident radia-

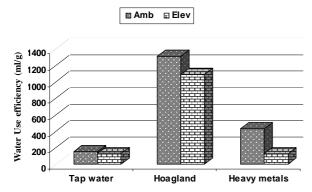


Fig. 3. Water Use efficiency (ml/g) in water hyacinth grown in different media under elevated CO<sub>2</sub>

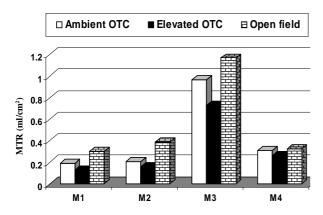


Fig. 4. Mean Transpiration Ratio (MTR) (ml/cm<sup>2</sup>) in water hyacinth grown in different media under elevated CO<sub>2</sub>

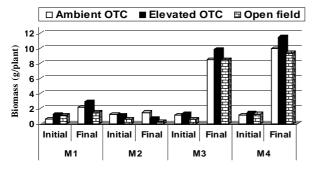


Fig. 5. Plant biomass (g/plant) in water hyacinth grown in different media under elevated CO<sub>2</sub>

tion resulting into reduced heat and transpiration. The mean transpiration ratio (MTR), which gives the transpiration per unit leaf area over a period of time, shows (Fig.4) that the elevated CO2 reduced the transpiration and the reduction was high in heavy metal solution. The heavy metal uptake was higher in heavy metal solution than in Hoagland solution (Fig. 6-9). This is due to increased availability of these metals in heavy metal solution. The exposure of the plants to elevated  $CO_2$  resulted into enhanced uptake of these metals in both the media (Fig. 6-9) and this might be due to enhanced growth and associated uptake under high

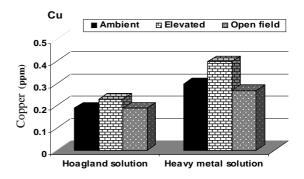


Fig. 6. Copper concentration (ppm) in water hyacinth grown in different media under elevated CO<sub>2</sub>

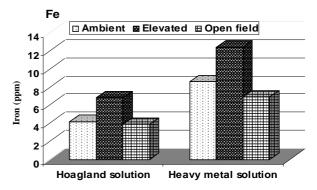


Fig. 7. Iron concentration (ppm) in water hyacinth grown in different media under elevated CO<sub>2</sub>

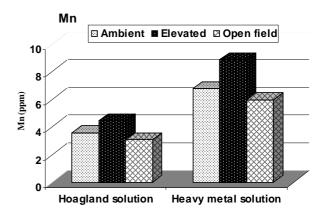


Fig. 8. Manganese concentration (ppm) in water hyacinth grown in different media under elevated CO<sub>2</sub>

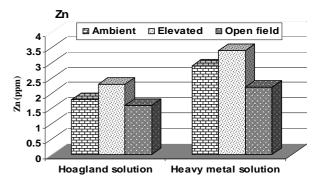


Fig. 9. Zinc concentration (ppm) in water hyacinth grown in different media under elevated CO<sub>2</sub>

 $CO_2$  (Idso *et al.* 1985, Zheng *et al.* 2008, Li *et al.* 2012, Song *et al.* 2012). Since the increase of plant biomass resulting from CO2 enhancement (Fig. 5) could suggest that more metal be taken up from the contaminated sites (Tang *et al.* 2003). The results indicate that the ever-increasing atmospheric  $CO_2$  may enhance the phytoremediation efficiency of water hyacinth (Sunghyun Kim and Hojeong Kang 2011). However, this work was limited to a growth chamber, and further investigation is needed in field conditions.

#### REFERENCES

- Biswas K and Calder CC. 1954. *Hand Book of Common Water* and Marsh Plants of India and Burma. 2<sup>nd</sup> edition, Govt. of India press, Calcutta.177 p.
- Idso SB, Kimball BA and Clawson KL. 1984 Quantifying effects of atmospheric CO<sub>2</sub> enrichment on stomatal conductance and evapotranspiration of water hyacinth via infrared thermometry. *Agricultural and Forest Meteorology* 33: 15-22.
- Idso SB, Kimball BA and Anderson MG. 1985. Atmospheric CO<sub>2</sub> enrichment of water hyacinths: Effects on transpiration and water use efficiency. *Water Resources Research* 21(11): 1787-1790.
- IPCC. 200. Climate Change 2007: The physical science basis: Contribution of working group I to the fourth assessment report of the intergovernmental panel on climate change. *Intergovernmental Panel on Climate Change*. New York, Cambridge University Press.
- Leakey ADB, Bernacchi CJ, Ort DR and Long SP. 2006. Longterm growth of soybean at elevated [CO<sub>2</sub>] does not cause acclimation of stomatal conductance under fully open air conditions. *Plant Cell and Environment* **29**: 1794-1800.
- Li T, Di Z, Han X and Yang X. 2012. Elevated CO<sub>2</sub> improves root growth and cadmium accumulation in the hyper accumulator *Sedum alfredii*. *Plant and Soil* **354**: 325-334.

- Morgan JA, Pataki DE and Körner C. 2004. Water relations in grassland and desert ecosystems exposed to elevated atmospheric CO<sub>2</sub>. *Oecologia* 140: 11-25.
- Naidu VSGR and Paroha S. 2007. Petiole morphology in water hyacinth (*Eichhornia crassipes* Mart. Solms) is an indication of the nutrient status of the habitat. *Ecology, Environment and Conservation* **13**(2): 221-224.
- Naidu VSGR and Varshney Jay G. 2011. Interactive effect of elevated CO2, drought and weed competition on carbon isotope discrimination (A13C) in wheat (*Triticum aestivum*) leaves. *Indian Journal of Agricultural Sciences* **81**(11): 1026-1029.
- Song N, Zhang X, Wang F, Zhang C and Tang S. 2012. Elevated CO<sub>2</sub> increases Cs uptake and alters microbial communities and biomass in the rhizosphere of *Phytolacca americana* Linn (pokeweed) and *Amaranthus cruentus* L. (purple amaranth) grown on soils spiked with various levels of Cs. *Journal of Environmental Radioactivity* **112**: 29-37.
- Sunghyun Kim and Hojeong Kang. 2011 Effects of elevated CO<sub>2</sub> and Pb on phytoextraction and enzyme activity. *Water Air and Soil Pollution* **219**: 365-375.
- Taiz L and Zeiger E. 2002. *Plant Physiology*: 3<sup>rd</sup> edition, Sinauer Associates, Inc., Publishers, Sunderland, Massachussetts. 764 p.
- Tang S, Xi L, Zheng J and Li H. 2003. Response to elevated CO<sub>2</sub> of Indian mustard and sunflower growing on copper contaminated soil. *Bulletin of Environmental Contamination and Toxicology* **71**: 988-997.
- Woodward FI. 2002. Potentional impacts of global elevated CO<sub>2</sub> concentrations on plants. *Physiology and Metabolism* **5**: 207-211.
- Zheng J, Wang H, Li Z, Tang S and Chen Z. 2008 Using elevated carbon dioxide to enhance copper accumulation in *Pteridium revolutum*, a copper-tolerant plant, under experimental conditions. *International Journal of Phytoremediation*, **10**(2): 159-170.